

DISCLOSURE OF INFORMATION

pursuant to Regulation (EU) No. 575/2013

(consolidated data)

FIRST INVESTMENT BANK AD

for 2015



This disclosure of information was prepared in compliance with the requirements of Part Eight of Regulation (EU) No. 575/2013 of the European Parliament and of the Council of 26 June 2013 on prudential requirements for credit institutions and investment firms. The information is disclosed as a supplement to the consolidated annual report and the consolidated annual financial statements of First Investment Bank AD at 31.12.2015.



CONTENTS

RISK MANAGEMENT POLICY AND FRAMEWORK	4
CAPITAL BUFFERS	25
LEVERAGE	25
OWN FUNDS REQUIREMENTS	28
CREDIT RISK	30
COUNTERPARTY CREDIT RISK	32
TECHNIQUES FOR REDUCING CREDIT RISK	32
RATING AGENCIES	33
DISCLOSURE OF INFORMATION RELATING TO COUNTRY REPORTING	34
NON-TRADING ACTIVITIES	34
REFERENCES	35



RISK MANAGEMENT POLICY AND FRAMEWORK

(1) First Investment Bank has established, maintains and develops a risk management system which ensures the identification, assessment and management of risks inherent to its activity. The main objective in managing the overall risk profile of the Bank is to achieve a balance between risk, return and capital.

First Investment Bank assumes risks while ensuring the required level of equity capital and an effective management process. The Bank maintains financial resources that are commensurate with the volume and type of operations performed, with its risk profile and the internal control systems and mechanisms for risk management.

First Investment Bank AD determines an overall maximum level of risk by different types of risk. The Bank determines its risk propensity and risk tolerance levels so that they correspond to its strategic objectives and stable functioning.

In measuring risks First Investment Bank AD applies the Standardised Approach; for internal purposes it also applies internal rating models, internal VAR models, as well as scenario analyses and stress-tests.

(2) Reconciliation of balance sheet positions used for calculating own funds and those used for calculating the required own funds:

Balance-sheet positions	Accounting scope	Amount used for calculating the required own funds	Position in Annex VI
Assets			
Financial assets held for trading	10,886	-60	17
Intangible assets	11,878	-11,878	8, 41a
Own funds and liabilities			
Financial liabilities assessed at amortised cost	8,042,032	224,334	
of which: instruments eligible for DC1	202,044	195,583	32
of which: instruments eligible for T2	44,663	28,751	56
Equity	110,000	110,000	1
Premium reserve	97,000	97,000	1
Revaluation reserve on available for sale investments	12,737	4,216	3, 26a, 41c
Revaluation reserve on land and buildings	4,500	4,500	3, 26b, 56c
Reserve from translation of foreign operations	-2,416	-2,416	3
Retained earnings	485,805	467,962	3
Other reserves	39,865	39,865	3
Non-controlling interest	2,355	2,355	5

^{*} All amounts are in thousands of BGN.



(3) Information on the reconciliation of the elements of the regulatory own funds and the Bank's accounting capital and balance sheet as in the audited financial statements is presented in the table below:

Own funds	Regulation (EU) 575/2013	Applicable deduction percentage	31.12.2015
Share capital			110,000
Premium reserve			97,000
Revaluation reserve on available for sale investments			12,737
Revaluation reserve on land and buildings			4,500
Statutory reserve			39,865
Reserve from translation of foreign operations			-2,416
Non-controlling interest			2,355
Retained earnings			485,887
Own funds in the audited financial statements of the institution			749,846
Unaudited annual profit Unrealised gains measured at fair value (Available-for-sale financial			-17,843
assets)	Art. 468	60%	-8,521
Unrealised losses measured at fair value (Available-for-sale financial assets)	Art. 467	60%	879
Unrealised gains measured at fair value (Tangible assets) Direct holdings of the Common Equity Tier 1 instruments of financial sector entities where those entities have a reciprocal cross holding	Art. 481	60%	-2,700
with the institution	Art. 36, Para. 1 g	100%	-60
Intangible assets	Art. 36, Para. 1 b	40%	-4,751
Common Equity Tier 1			716,850
Hybrid debt Unrealised losses measured at fair value (Available-for-sale financial	Art. 51, 52	100%	195,583
assets)	Art. 467	60%	-879
Intangible assets	Art. 472, Para. 4	60%	-7,127
Common Equity Tier 1			904,427
Damaskun I daha	Art. 404, 405	700/	20.754
Perpetual debt	Art. 484, 486	70%	28,751
Revaluation reserve on property	Art. 481	60%	2,700
Own funds			935,878



(4) Information on the main features of First Investment Bank capital instruments in the template under Annex II to Commission Implementing Regulation (EC) No. 1423/2013, is presented in the table below:

Tem	plate for disclosing information about the main features of capital instruments(1)	1
1	Issuer	First Investment Bank AD
2	Unique identification code (e.g., CUSIP, ISIN or Bloomberg in the case of private investing)	BG1100106050
3	Governing law(s) of the instrument	Bulgarian legislation
	Regulatory treatment	Common Equity Tier 1
4	Transitional CRR rules	Tier 1 Capital
5	Post-transitional CRR rules	Common Equity Tier 1
6	Eligible at solo/(sub-)consolidated/ solo & (sub-)consolidated	Solo & consolidated
7	Instrument type (types to be specified by each jurisdiction)	Ordinary, registered, dematerialised, freely transferable shares with voting rights
8	Amount recognised in regulatory capital	100,000
9	Nominal amount of instrument	100,000
9a	Issue price	100%
9b	Redemption price	100%
10	Accounting classification	Share capital
11	Original date of issuance	1993 - 2006
12	Perpetual or dated	Perpetual
13	Original maturity date	not applicable
14	Issuer call subject to prior supervisory approval	yes
15	Optional call date, contingent call dates and redemption amount	not applicable
16	Subsequent call dates, if applicable	not applicable
	Coupons/dividends	
17	Fixed or floating dividend/coupon	not applicable
18	Coupon rate and any related index	not applicable
19	Existence of a dividend stopper	no
20a	Fully discretionary, partially discretionary or compulsory (in terms of timing)	not applicable
20b	Fully discretionary, partially discretionary or compulsory (in terms of amount)	not applicable
21	Existence of step up or other incentive to redeem	no
22	Noncumulative or cumulative	Noncumulative
23	Convertible or non-convertible	Non-convertible
24	If convertible, conversion trigger(s)	not applicable
25	If convertible, fully or partially	not applicable
26	If convertible, conversion rate	not applicable
27	If convertible, mandatory or optional conversion	not applicable
28	If convertible, specify instrument convertible into	not applicable
29	If convertible, specify issuer of instrument it converts into	not applicable
30	Write-down features	No
31	If write-down, write-down trigger(s)	not applicable
32	If write-down, full or partial	not applicable
33	If write-down, permanent or temporary	not applicable
34	If temporary write-down, description of write-up mechanism	not applicable
35	Position in subordination hierarchy in liquidation (specify instrument immediately senior to instrument)	Subordinate to more senior lenders
36	Non-compliant features	No
37	If yes, specify non-compliant	not applicable



Tem	plate for disclosing information about the main features of capital instruments(1)	2
1	Issuer	First Investment Bank AD
2	Unique identification code (e.g., CUSIP, ISIN or Bloomberg in the case of private investing)	BG1100106050
3	Governing law(s) of the instrument	Bulgarian legislation
	Regulatory treatment	Common Equity Tier 1
4	Transitional CRR rules	Tier 1 Capital
5	Post-transitional CRR rules	Common Equity Tier 1
6	Eligible at solo/(sub-)consolidated/ solo & (sub-)consolidated	Solo & consolidated
7	Instrument type (types to be specified by each jurisdiction)	Ordinary, registered, dematerialised, freely transferable shares with voting rights
8	Amount recognised in regulatory capital	10,000
9	Nominal amount of instrument	10,000
9a	Issue price	1,070%
9b	Redemption price	100%
10	Accounting classification	Share capital
11	Original date of issuance	04.6.2007
12	Perpetual or dated	Perpetual
13	Original maturity date	not applicable
14	Issuer call subject to prior supervisory approval	Yes
15	Optional call date, contingent call dates and redemption amount	not applicable
16	Subsequent call dates, if applicable	not applicable
	Coupons/dividends	
17	Fixed or floating dividend/coupon	not applicable
18	Coupon rate and any related index	not applicable
19	Existence of a dividend stopper	No
20a	Fully discretionary, partially discretionary or compulsory (in terms of timing)	not applicable
20b	Fully discretionary, partially discretionary or compulsory (in terms of amount)	not applicable
21	Existence of step up or other incentive to redeem	No
22	Noncumulative or cumulative	Noncumulative
23	Convertible or non-convertible	Non-convertible
24	If convertible, conversion trigger(s)	not applicable
25	If convertible, fully or partially	not applicable
26	If convertible, conversion rate	not applicable
27	If convertible, mandatory or optional conversion	not applicable
28	If convertible, specify instrument convertible into	not applicable
29	If convertible, specify issuer of instrument it converts into	not applicable
30	Write-down features	No
31	If write-down, write-down trigger(s)	not applicable
32	If write-down, full or partial	not applicable
33	If write-down, permanent or temporary	not applicable
34	If temporary write-down, description of write-up mechanism	not applicable
35	Position in subordination hierarchy in liquidation (specify instrument immediately senior to instrument)	Subordinate to more senior lenders
36	Non-compliant features	No
37	If yes, specify non-compliant	not applicable



	plate for disclosing information about the main features of capital uments(1)	3
1	Issuer	First Investment Bank AD
2	Unique identification code (e.g., CUSIP, ISIN or Bloomberg in the case of private investing)	BG2100008114
3	Governing law(s) of the instrument	Bulgarian legislation
	Regulatory treatment	Additional Tier 1 Capital
4	Transitional CRR rules	Tier 1 Capital
5	Post-transitional CRR rules	Additional Tier 1 Capital
ŝ	Eligible at solo/(sub-)consolidated/ solo & (sub-)consolidated	Solo & consolidated
7	Instrument type (types to be specified by each jurisdiction)	Registered, dematerialised, interest-bearing, perpetual, unsecured, freely transferable, non-convertible bonds
3	Amount recognised in regulatory capital	39,117
)	Nominal amount of instrument	39,117
а	Issue price	100%
)b	Redemption price	100%
LO	Accounting classification	Liability - amortised cost
1	Original date of issuance	15.3.2011
2	Perpetual or dated	Perpetual
.3	Original maturity date	not applicable
.4	Issuer call subject to prior supervisory approval	Yes
.5	Optional call date, contingent call dates and redemption amount	After five years from the issue date at 100%
.6	Subsequent call dates, if applicable	After the fifth year following the issue date - each subsequent year
	Coupons/dividends	, , , , , , , , , , , , , , , , , , , ,
L7	Fixed or floating dividend/coupon	Fixed
L8	Coupon rate and any related index	12.75% **
19	Existence of a dividend stopper	No
20a	Fully discretionary, partially discretionary or compulsory (in terms of timing)	Fully discretionary / Compulsory Discretionary/ In case of non-compliance with the capital requirements or at BNB discretion
20b	Fully discretionary, partially discretionary or compulsory (in terms of amount)	No discretion
21	Existence of step up or other incentive to redeem	No
22	Noncumulative or cumulative	Noncumulative
23	Convertible or non-convertible	Non-convertible
24	If convertible, conversion trigger(s)	not applicable
25	If convertible, fully or partially	not applicable
26	If convertible, conversion rate	not applicable
27	If convertible, mandatory or optional conversion	not applicable
28	If convertible, specify instrument convertible into	not applicable
29	If convertible, specify issuer of instrument it converts into	not applicable
30	Write-down features	Yes
31	If write-down, write-down trigger(s)	Occurrence of one or more of the following events: a) the Bank's Common Equity Tier 1 ratio falls below 5.125%; b) BNB establishes the presence of circumstances and the need to write-down due to possible insolvency of the Bank; c) Decision for capital support without which the Bank may become insolvent at the discretion of BNB.
32	If write-down, full or partial	Full or partial
33	If write-down, permanent or temporary	Permanent or temporary
34	If temporary write-down, description of write-up mechanism	(1) any interest payments on the instrument made after its write- down must be calculated only for the decreased principal;

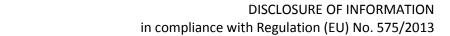


DISCLOSURE OF INFORMATION in compliance with Regulation (EU) No. 575/2013

35	Position in subordination hierarchy in liquidation (specify instrument	(2) the Bank's MB made a resolution confirming the realised final gains; (3) The following circumstances are present: • The write-up is made proportionally to similar instruments included in the Bank's Additional Tier 1 Capital, which were subject to write-down; • The principal amount to be written up and the amount of interest payments on the decreased principal, equals the Bank's profit, multiplied by the amount obtained when dividing the amount obtained in 1) by the amount obtained in 2) below: 1) Nominal amount before write-down of all instruments included in Additional Tier 1 Capital, which were subject to write-off; 2) The total amount of the Bank multiplied by the amount obtained when dividing the amount obtained in 1)'s Tier 1 Capital; (4) The amount of each write-up or interest payment on the decreased principal are treated as payment made on account of Common Equity Tier 1, subject to the limitations contained in current legislation transposing Art. 141(2) of Directive 2013/36/EU. Subordinate to more senior lenders
	immediately senior to instrument)	
36	Non-compliant features	No
37	If yes, specify non-compliant	not applicable



	plate for disclosing information about the main features of capital uments(1)	4
1	Issuer	First Investment Bank AD
2	Unique identification code (e.g., CUSIP, ISIN or Bloomberg in the case of private investing)	BG2100008114
3	Governing law(s) of the instrument	Bulgarian legislation
	Regulatory treatment	Additional Tier 1 Capital
4	Transitional CRR rules	Tier 1 Capital
5	Post-transitional CRR rules	Additional Tier 1 Capital
6	Eligible at solo/(sub-)consolidated/ solo & (sub-)consolidated	Solo & consolidated
7	Instrument type (types to be specified by each jurisdiction)	Registered, dematerialised, interest-bearing, perpetual, unsecured, freely transferable, non-convertible bonds
8	Amount recognised in regulatory capital	39,117
9	Nominal amount of instrument	39,117
9a	Issue price	100%
9b	Redemption price	100%
10	Accounting classification	Liability - amortised cost
11	Original date of issuance	28.5.2012
12	Perpetual or dated	Perpetual
13	Original maturity date	not applicable
14	Issuer call subject to prior supervisory approval	Yes
15	Optional call date, contingent call dates and redemption amount	After five years from the issue date at 100%
16	Subsequent call dates, if applicable	After the fifth year following the issue date - each subsequent year
	Coupons/dividends	
17	Fixed or floating dividend/coupon	Fixed
18	Coupon rate and any related index	12.75% **
19	Existence of a dividend stopper	No
20a	Fully discretionary, partially discretionary or compulsory (in terms of timing)	Fully discretionary / Compulsory Discretionary/ In case of non-compliance with the capital requirements or at BNB discretion
20b	Fully discretionary, partially discretionary or compulsory (in terms of amount)	No discretion
21	Existence of step up or other incentive to redeem	No
22	Noncumulative or cumulative	Noncumulative
23	Convertible or non-convertible	Non-convertible
24	If convertible, conversion trigger(s)	not applicable
25	If convertible, fully or partially	not applicable
26	If convertible, conversion rate	not applicable
27	If convertible, mandatory or optional conversion	not applicable
28	If convertible, specify instrument convertible into	not applicable
29	If convertible, specify issuer of instrument it converts into	not applicable
30	Write-down features	Yes
31	If write-down, write-down trigger(s)	Occurrence of one or more of the following events: a) the Bank's Common Equity Tier 1 ratio falls below 5.125%; b) BNB establishes the presence of circumstances and the need to write-down due to possible insolvency of the Bank; c) Decision for capital support without which the Bank may become insolvent at the discretion of BNB.
32	If write-down, full or partial	Full or partial
33	If write-down, permanent or temporary	Permanent or temporary
34	If temporary write-down, description of write-up mechanism	(1) any interest payments on the instrument made after its write-down must be calculated only for the decreased principal;

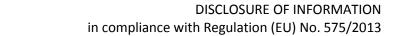




		(2) the Bank's MB made a resolution confirming the realised final gains; (3) The following circumstances are present: • The write-up is made proportionally to similar instruments included in the Bank's Additional Tier 1 Capital, which were subject to write-down; • The principal amount to be written up and the amount of interest payments on the decreased principal, equals the Bank's profit, multiplied by the amount obtained when dividing the amount obtained in 1) by the amount obtained in 2) below: 1) Nominal amount before write-down of all instruments included in Additional Tier 1 Capital, which were subject to write-off; 2) The total amount of the Bank's Tier 1 Capital; (4) The amount of each write-up or interest payment on the decreased principal are treated as payment made on account of Common Equity Tier 1, subject to the limitations contained in current legislation transposing Art. 141(2) of Directive 2013/36/EU.
35	Position in subordination hierarchy in liquidation (specify instrument immediately senior to instrument)	Subordinate to more senior lenders
36	Non-compliant features	No
37	If yes, specify non-compliant	not applicable



	plate for disclosing information about the main features of capital uments(1)	5
1	Issuer	First Investment Bank AD
2	Unique identification code (e.g., CUSIP, ISIN or Bloomberg in the case of private investing)	BG2100022123
3	Governing law(s) of the instrument	Bulgarian legislation
	Regulatory treatment	Additional Tier 1 Capital
4	Transitional CRR rules	Tier 1 Capital
5	Post-transitional CRR rules	Additional Tier 1 Capital
6	Eligible at solo/(sub-)consolidated/ solo & (sub-)consolidated	Solo & consolidated
7	Instrument type (types to be specified by each jurisdiction)	Registered, dematerialised, interest-bearing, perpetual, unsecured, freely transferable, non-convertible bonds
8	Amount recognised in regulatory capital	39,117
9	Nominal amount of instrument	39,117
9a	Issue price	100%
9b	Redemption price	100%
10	Accounting classification	Liability - amortised cost
11	Original date of issuance	12.11.2012
12	Perpetual or dated	Perpetual
13	Original maturity date	not applicable
14	Issuer call subject to prior supervisory approval	Yes
15	Optional call date, contingent call dates and redemption amount	After five years from the issue date at 100%
16	Subsequent call dates, if applicable	After the fifth year following the issue date - each subsequent year
	Coupons/dividends	
17	Fixed or floating dividend/coupon	Fixed
18	Coupon rate and any related index	11.00% **
19	Existence of a dividend stopper	No
20a	Fully discretionary, partially discretionary or compulsory (in terms of timing)	Fully discretionary / Compulsory Discretionary/ In case of non-compliance with the capital requirements or at BNB discretion
20b	Fully discretionary, partially discretionary or compulsory (in terms of amount)	No discretion
21	Existence of step up or other incentive to redeem	No
22	Noncumulative or cumulative	Noncumulative
23	Convertible or non-convertible	Non-convertible
24	If convertible, conversion trigger(s)	not applicable
25	If convertible, fully or partially	not applicable
26	If convertible, conversion rate	not applicable
27	If convertible, mandatory or optional conversion	not applicable
28	If convertible, specify instrument convertible into	not applicable
29	If convertible, specify issuer of instrument it converts into	not applicable
30	Write-down features	Yes
31	If write-down, write-down trigger(s)	Occurrence of one or more of the following events: a) the Bank's Common Equity Tier 1 ratio falls below 5.125%; b) BNB establishes the presence of circumstances and the need to write-down due to possible insolvency of the Bank; c) Decision for capital support without which the Bank may become insolvent at the discretion of BNB.
32	If write-down, full or partial	Full or partial
33	If write-down, permanent or temporary	Permanent or temporary
34	If temporary write-down, description of write-up mechanism	(1) any interest payments on the instrument made after its write- down must be calculated only for the decreased principal;

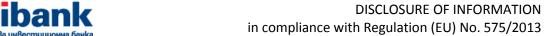




		(2) the Bank's MB made a resolution confirming the realised final gains; (3) The following circumstances are present: • The write-up is made proportionally to similar instruments included in the Bank's Additional Tier 1 Capital, which were subject to write-down; • The principal amount to be written up and the amount of interest payments on the decreased principal, equals the Bank's profit, multiplied by the amount obtained when dividing the amount obtained in 1) by the amount obtained in 2) below: 1) Nominal amount before write-down of all instruments included in Additional Tier 1 Capital, which were subject to write-off; 2) The total amount of the Bank's Tier 1 Capital; (4) The amount of each write-up or interest payment on the decreased principal are treated as payment made on account of Common Equity Tier 1, subject to the limitations contained in current legislation transposing Art. 141(2) of Directive 2013/36/EU.
35	Position in subordination hierarchy in liquidation (specify instrument immediately senior to instrument)	Subordinate to more senior lenders
36	Non-compliant features	No
37	If yes, specify non-compliant	not applicable



	plate for disclosing information about the main features of capital uments(')	6
1	Issuer	First Investment Bank AD
2	Unique identification code (e.g., CUSIP, ISIN or Bloomberg in the case of private investing)	BG2100022123
3	Governing law(s) of the instrument	Bulgarian legislation
	Regulatory treatment	Additional Tier 1 Capital
4	Transitional CRR rules	Tier 1 Capital
5	Post-transitional CRR rules	Additional Tier 1 Capital
6	Eligible at solo/(sub-)consolidated/ solo & (sub-)consolidated	Solo & consolidated
7	Instrument type (types to be specified by each jurisdiction)	Registered, dematerialised, interest-bearing, perpetual, unsecured, freely transferable, non-convertible bonds
8	Amount recognised in regulatory capital	39,117
9	Nominal amount of instrument	39,117
9a	Issue price	100%
9b	Redemption price	100%
10	Accounting classification	Liability - amortised cost
11	Original date of issuance	08.11.2013
12	Perpetual or dated	Perpetual
13	Original maturity date	not applicable
14	Issuer call subject to prior supervisory approval	Yes
15	Optional call date, contingent call dates and redemption amount	After five years from the issue date at 100%
16	Subsequent call dates, if applicable	After the fifth year following the issue date - each subsequent year
	Coupons/dividends	
17	Fixed or floating dividend/coupon	Fixed
18	Coupon rate and any related index	11.00% **
19	Existence of a dividend stopper	No
20a	Fully discretionary, partially discretionary or compulsory (in terms of timing)	Fully discretionary / Compulsory Discretionary/ In case of non-compliance with the capital requirements or at BNB discretion
20b	Fully discretionary, partially discretionary or compulsory (in terms of amount)	No discretion
21	Existence of step up or other incentive to redeem	No
22	Noncumulative or cumulative	Noncumulative
23	Convertible or non-convertible	Non-convertible
24	If convertible, conversion trigger(s)	not applicable
25	If convertible, fully or partially	not applicable
26	If convertible, conversion rate	not applicable
27	If convertible, mandatory or optional conversion	not applicable
28	If convertible, specify instrument convertible into	not applicable
29	If convertible, specify issuer of instrument it converts into	not applicable
30	Write-down features	Yes
31	If write-down, write-down trigger(s)	Occurrence of one or more of the following events: a) the Bank's Common Equity Tier 1 ratio falls below 5.125%; b) BNB establishes the presence of circumstances and the need to write-down due to possible insolvency of the Bank; c) Decision for capital support without which the Bank may become insolvent at the discretion of BNB.
32	If write-down, full or partial	Full or partial
33	If write-down, permanent or temporary	permanent or temporary
34	If temporary write-down, description of write-up mechanism	(1) any interest payments on the instrument made after its write-down must be calculated only for the decreased principal;

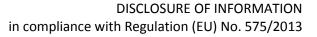




		(2) the Bank's MB made a resolution confirming the realised final gains; (3) The following circumstances are present: • The write-up is made proportionally to similar instruments included in the Bank's Additional Tier 1 Capital, which were subject to write-down; • The principal amount to be written up and the amount of interest payments on the decreased principal, equals the Bank's profit, multiplied by the amount obtained when dividing the amount obtained in 1) by the amount obtained in 2) below: 1) Nominal amount before write-down of all instruments included in Additional Tier 1 Capital, which were subject to write-off; 2) The total amount of the Bank's Tier 1 Capital; (4) The amount of each write-up or interest payment on the decreased principal are treated as payment made on account of Common Equity Tier 1, subject to the limitations contained in current legislation transposing Art. 141(2) of Directive 2013/36/EU.
35	Position in subordination hierarchy in liquidation (specify instrument immediately senior to instrument)	Subordinate to more senior lenders
36	Non-compliant features	No
37	If yes, specify non-compliant	not applicable



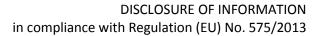
	plate for disclosing information about the main features of capital uments(1)	7
1	Issuer	First Investment Bank AD
2	Unique identification code (e.g., CUSIP, ISIN or Bloomberg in the case of private investing)	BG2100022123
3	Governing law(s) of the instrument	Bulgarian legislation
	Regulatory treatment	Additional Tier 1 Capital
4	Transitional CRR rules	Tier 1 Capital
5	Post-transitional CRR rules	Additional Tier 1 Capital
6	Eligible at solo/(sub-)consolidated/ solo & (sub-)consolidated	Solo & consolidated
7	Instrument type (types to be specified by each jurisdiction)	Registered, dematerialised, interest-bearing, perpetual, unsecured, freely transferable, non-convertible bonds
8	Amount recognised in regulatory capital	39,117
9	Nominal amount of instrument	39,117
9a	Issue price	100%
9b	Redemption price	100%
10	Accounting classification	Liability - amortised cost
11	Original date of issuance	18.11.2013
12	Perpetual or dated	Perpetual
13	Original maturity date	not applicable
14	Issuer call subject to prior supervisory approval	Yes
15	Optional call date, contingent call dates and redemption amount	After five years from the issue date at 100%
16	Subsequent call dates, if applicable	After the fifth year following the issue date - each subsequent year
	Coupons/dividends	, , ,
17	Fixed or floating dividend/coupon	Fixed
18	Coupon rate and any related index	11.00% **
19	Existence of a dividend stopper	No
20a	Fully discretionary, partially discretionary or compulsory (in terms of timing)	Fully discretionary / Compulsory Discretionary/ In case of non-compliance with the capital requirements or at BNB discretion
20b	Fully discretionary, partially discretionary or compulsory (in terms of amount)	No discretion
21	Existence of step up or other incentive to redeem	No
22	Noncumulative or cumulative	Noncumulative
23	Convertible or non-convertible	Non-convertible
24	If convertible, conversion trigger(s)	not applicable
25	If convertible, fully or partially	not applicable
26	If convertible, conversion rate	not applicable
27	If convertible, mandatory or optional conversion	not applicable
28	If convertible, specify instrument convertible into	not applicable
29	If convertible, specify issuer of instrument it converts into	not applicable
30	Write-down features	Yes
31	If write-down, write-down trigger(s)	Occurrence of one or more of the following events: a) the Bank's Common Equity Tier 1 ratio falls below 5.125%; b) BNB establishes the presence of circumstances and the need to write-down due to possible insolvency of the Bank; c) Decision for capital support without which the Bank may become insolvent at the discretion of BNB.
32	If write-down, full or partial	Full or partial
33	If write-down, permanent or temporary	permanent or temporary
34	If temporary write-down, description of write-up mechanism	(1) any interest payments on the instrument made after its write- down must be calculated only for the decreased principal;





		(2) the Bank's MB made a resolution confirming the realised final gains; (3) The following circumstances are present: • The write-up is made proportionally to similar instruments included in the Bank's Additional Tier 1 Capital, which were subject to write-down; • The principal amount to be written up and the amount of interest payments on the decreased principal, equals the Bank's profit, multiplied by the amount obtained when dividing the amount obtained in 1) by the amount obtained in 2) below: 1) Nominal amount before write-down of all instruments included in Additional Tier 1 Capital, which were subject to write-off; 2) The total amount of the Bank's Tier 1 Capital; (4) The amount of each write-up or interest payment on the decreased principal are treated as payment made on account of Common Equity Tier 1, subject to the limitations contained in current legislation transposing Art. 141(2) of Directive 2013/36/EU.
35	Position in subordination hierarchy in liquidation (specify instrument immediately senior to instrument)	Subordinate to more senior lenders
36	Non-compliant features	No
37	If yes, specify non-compliant	not applicable

^{**} According to Decision C (2014 8959)/25.11.14 of the European Commission regarding liquidity support SA.39854 (2014/N) the accrual of interest on the hybrid instruments has been suspended until the aid repayment



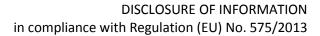


Tem	plate for disclosing information about the main features of capital instruments(1)	9
1	Issuer	First Investment Finance B.V.
2	Unique identification code (e.g., CUSIP, ISIN or Bloomberg in the case of private investing)	XS0249131714
3	Governing law(s) of the instrument	English law
	Regulatory treatment	Tier 2 capital
4	Transitional CRR rules	Tier 2 capital
5	Post-transitional CRR rules	Not included in capital
6	Eligible at solo/(sub-)consolidated/ solo & (sub-)consolidated	Solo & consolidated
7	Instrument type (types to be specified by each jurisdiction)	Perpetual, subordinated, guaranteed bonds with a clause for one-off interest rate step up
8	Amount recognised in regulatory capital	28,751
9	Nominal amount of instrument	41,072
9a	Issue price	100%
9b	Redemption price	100%
10	Accounting classification	Liability - amortised cost
11	Original date of issuance	29.3.2006
12	Perpetual or dated	Perpetual
13	Original maturity date	not applicable
14	Issuer call subject to prior supervisory approval	Yes
15	Optional call date, contingent call dates and redemption amount	29.3.2016
16	Subsequent call dates, if applicable	Each year after 29.03.2016 on the date of the interest payment
	Coupons/dividends	
17	Fixed or floating dividend/coupon	Fixed
18	Coupon rate and any related index	11.625% until 29.03.2016; 13.625% afterwards
19	Existence of a dividend stopper	No
20a	Fully discretionary, partially discretionary or compulsory (in terms of timing)	Partially discretionary
20b	Fully discretionary, partially discretionary or compulsory (in terms of amount)	No discretion
21	Existence of step up or other incentive to redeem	Yes
22	Noncumulative or cumulative	Cumulative
23	Convertible or non-convertible	Non-convertible
24	If convertible, conversion trigger(s)	not applicable
25	If convertible, fully or partially	not applicable
26	If convertible, conversion rate	not applicable
27	If convertible, mandatory or optional conversion	not applicable
28	If convertible, specify instrument convertible into	not applicable
29	If convertible, specify issuer of instrument it converts into	not applicable
30	Write-down features	No
31	If write-down, write-down trigger(s)	not applicable
32	If write-down, full or partial	not applicable
33	If write-down, permanent or temporary	not applicable
34	If temporary write-down, description of write-up mechanism	not applicable
35	Position in subordination hierarchy in liquidation (specify instrument immediately senior to instrument)	Subordinate to more senior lenders
36	Non-compliant features	Yes
		. 65



(5) Information on own funds presented in the transitional own funds disclosure template referred to in Annex VI to Commission Implementing Regulation (EC) No. 1423/2013, is presented in the table below:

	Common Equity Tier 1: instruments and reserves (BGN '000)	(A) AMOUNT AT DISCLOSURE DATE	(B) REGULATION (EU) 575/2013 ARTICLE REFERENCE	(C) AMOUNTS SUBJECT TO PRE-REGULATION (EU) 575/2013 TREATMENT OR PRESCRIBED RESIDUAL AMOUNT OF REGULATION (EU) NO. 575/2013
1	Capital instruments and the related share premium accounts	207,000	Article 26, Para. 1, Articles 27- 29, EBA list, Article 26, Para. 3	
	of which: instrument type No 1	207,000	EBA list, Article 26, Para. 3	
2	Retained earnings	467,962	Article 26, Para. 1(c)	
3	Accumulated other comprehensive income (and other reserves)	14,821	Article 26, Para. 1	
3a	Funds for general banking risks	39,865	Article 26, Para. 1(f)	
4	Amount of qualifying items referred to in Article 484(3) and the related share premium accounts to phase out from CET1		Article 484, Para. 2	
5	Minority interests (amount allowed in consolidated CET1)	2,355	Article 84, 479 and 480	
5a	Independently reviewed interim profit net of any foreseeable charge or dividends		Article 26, Para. 2	
6	Common Equity Tier 1 (CET1) capital before regulatory adjustments	732,003		
Com	non Equity Tier 1 (CET1) capital: regulatory adjustments			
7	Additional value (negative amount)		Articles 34 and 105	
8	Intangible assets (net of related tax liability) (negative amount)	-4,751	Article 36(1)(b), Article 37 and Article 472, Para. 4	
9	empty set in the EU			
10	Deferred tax assets that rely on future profitability excluding those arising from temporary differences (net of related tax liability, where the conditions of Article 38(3) are met) (negative amount)		Article 36(1)(c), Article 38 and Article 472, Para. 5	
11	Fair value reserves related to gains or losses on cash flow hedges		Article 33(a)	
12	Negative amounts resulting from the calculation of expected loss amounts		Article 36(1)(d), Article 40, Article 159 and Article 472, Para. 6	
13	Any increase in equity that results from securitised assets (negative amount)		Article 32, Para. 1	
14	Gains or losses on liabilities of the institution that are valued at fair value that result from changes in the own credit standing of the institution		Article 33(b)	
15	Defined benefit pension fund assets (negative amount)		Article 36(1)(e), Article 41 and Article 472, Para. 7	
16	Direct and indirect holdings by the institution of own Common Equity Tier 1 instruments (negative amount)	-60	Article 36(1)(f), Article 42 and Article 472, Para. 8	
	Common Equity Tier 1: instruments and reserves (BGN '000)	(A) AMOUNT AT DISCLOSURE DATE	(B) REGULATION (EU) 575/2013 ARTICLE REFERENCE	(C) AMOUNTS SUBJECT TO PRE-REGULATION (EU) 575/2013 TREATMENT OR PRESCRIBED RESIDUAL AMOUNT OF REGULATION (EU) NO. 575/2013
17	Direct, indirect holdings of the CET1 instruments of financial sector entities, where those entities has reciprocal cross holdings the institution designed to inflate artificially the own funds of the institution (negative amount)		Article 36(1)(g), Article 44 and Article 472, Para. 9	
18	Direct and indirect capital investments by an institution into instruments included in the Common Equity Tier 1 items of entities in the financial sector in which the institution does not have a significant investment (of over 10% of the threshold value after deduction of the eligible short positions) (negative value)		Article 36(1)(h), Articles 43, 45, 46, Article 49 Paras. 2 and 3, Article 79 and Article 472, Para. 10	
19	Direct, indirect and synthetic holdings by the institution of the CET1 instruments of financial sector entities where the institution has a significant investment in those entities (amount above 10% threshold and		Article 36(1), (i), Articles 43, 45 and 47, Article 48, Para. 1(b), Article 49, Paras. 1-3, Articles 79	





	net of eligible short positions) (negative amount)		and 470, as well as Article 472,	
			Para. 11	
20	empty set in the EU			
20a	Exposure amount of the following items which quality for a RW of 1250% where the institution opts for the deduction alternative		Article 36(1)(k)	
21	Deferred tax assets arising from temporary differences (amount above 10% threshold, net of related tax liability where the conditions in Article 38 (3) are met) (negative amount)		Article 36(1)(c), Article 38, Article 48, Para. 1(a), Article 470 and Article 472, Para. 5	
22	Amount exceeding 15% of the threshold value (negative amount)		Article 48, Para. 1	
23	of which: direct and indirect holdings by the institutions of the CET1 instruments of financial sector entities where the institution has a significant investment in those entities		Article 36(1), (i), Article 48, Para. 1(b), Article 470 and Article 472, Para. 11	
24	empty set in the EU		,	
25	of which: deferred tax assets arising from temporary differences		Article 36(1)(c), Article 38, Article 48, Para. 1(a), Article 470 и Article 472, Para. 5	
25a	Losses for the current accounting year (negative amount)		Article 36(1)(a), Article 472, Para. 3	
25b	Foreseeable tax charges relating to CET1 instruments (negative amount)		Article 36(1)(I)	
26	Normative adjustments used for CET 1 instruments taking into account the volumes to which the treatment valid before the Regulation on Capital Requirements applies			
26a	Normative adjustments relating to unrealised gains and losses according to Articles 467 and 468	-7,642		
	Of which: filter for unrealised losses 1	879	Article 467	
	Of which: filter for unrealised gains 1	-8,521	Article 468	
26b	The value that should be deducted from CET1 instruments or added to CET 1 instruments taking into account the additional filters and deductions required before the Regulation on Capital Requirements	-2,700	Article 481	
	Of which: unrealised gains from the fair value measurement of land and buildings	-2,700	Article 481	
	Common Equity Tier 1: instruments and reserves (BGN '000)	(A) AMOUNT AT DISCLOSURE DATE	(B) REGULATION (EU) 575/2013 ARTICLE REFERENCE	(C) AMOUNTS SUBJECT TO PRE-REGULATION (EU) 575/2013 TREATMENT OR PRESCRIBED RESIDUAL AMOUNT OF REGULATION (EU) NO. 575/2013
27		* *	ARTICLE REFERENCE	TO PRE-REGULATION (EU) 575/2013 TREATMENT OR PRESCRIBED RESIDUAL AMOUNT OF
27 28	(BGN '000) Qualifying AT 1capital of the institution (negative amount)	DISCLOSURE DATE		TO PRE-REGULATION (EU) 575/2013 TREATMENT OR PRESCRIBED RESIDUAL AMOUNT OF REGULATION (EU) NO.
28	(BGN '000) Qualifying AT 1capital of the institution (negative amount) Total regulatory adjustments to Common Equity Tier 1 (CET1)	DISCLOSURE DATE	ARTICLE REFERENCE	TO PRE-REGULATION (EU) 575/2013 TREATMENT OR PRESCRIBED RESIDUAL AMOUNT OF REGULATION (EU) NO.
28 29	Qualifying AT 1capital of the institution (negative amount) Total regulatory adjustments to Common Equity Tier 1 (CET1) Common Equity Tier 1 (CET1) capital	DISCLOSURE DATE	ARTICLE REFERENCE	TO PRE-REGULATION (EU) 575/2013 TREATMENT OR PRESCRIBED RESIDUAL AMOUNT OF REGULATION (EU) NO.
28 29	Qualifying AT 1capital of the institution (negative amount) Total regulatory adjustments to Common Equity Tier 1 (CET1) Common Equity Tier 1 (CET1) capital tional Tier 1 (AT1) capital: instruments	-15,153 716,850	ARTICLE REFERENCE Article 36(1), (j)	TO PRE-REGULATION (EU) 575/2013 TREATMENT OR PRESCRIBED RESIDUAL AMOUNT OF REGULATION (EU) NO.
28 29 Addi 30	Qualifying AT 1capital of the institution (negative amount) Total regulatory adjustments to Common Equity Tier 1 (CET1) Common Equity Tier 1 (CET1) capital tional Tier 1 (AT1) capital: instruments Capital instruments and the related share premium accounts	DISCLOSURE DATE	ARTICLE REFERENCE	TO PRE-REGULATION (EU) 575/2013 TREATMENT OR PRESCRIBED RESIDUAL AMOUNT OF REGULATION (EU) NO.
28 29 Addi 30 31	Qualifying AT 1capital of the institution (negative amount) Total regulatory adjustments to Common Equity Tier 1 (CET1) Common Equity Tier 1 (CET1) capital tional Tier 1 (AT1) capital: instruments Capital instruments and the related share premium accounts of which: classified as equity under applicable accounting standards	-15,153 716,850 195,583	ARTICLE REFERENCE Article 36(1), (j)	TO PRE-REGULATION (EU) 575/2013 TREATMENT OR PRESCRIBED RESIDUAL AMOUNT OF REGULATION (EU) NO.
28 29 Addi 30	Qualifying AT 1capital of the institution (negative amount) Total regulatory adjustments to Common Equity Tier 1 (CET1) Common Equity Tier 1 (CET1) capital tional Tier 1 (AT1) capital: instruments Capital instruments and the related share premium accounts	-15,153 716,850	ARTICLE REFERENCE Article 36(1), (j)	TO PRE-REGULATION (EU) 575/2013 TREATMENT OR PRESCRIBED RESIDUAL AMOUNT OF REGULATION (EU) NO.
28 29 Addir 30 31 32	Qualifying AT 1capital of the institution (negative amount) Total regulatory adjustments to Common Equity Tier 1 (CET1) Common Equity Tier 1 (CET1) capital tional Tier 1 (AT1) capital: instruments Capital instruments and the related share premium accounts of which: classified as equity under applicable accounting standards of which: classified as liabilities under applicable accounting standards Amount of qualifying referred to in Article 484(4) and the related share	-15,153 716,850 195,583	Article 36(1), (j) Articles 51-52	TO PRE-REGULATION (EU) 575/2013 TREATMENT OR PRESCRIBED RESIDUAL AMOUNT OF REGULATION (EU) NO.
28 29 Addir 30 31 32	Qualifying AT 1capital of the institution (negative amount) Total regulatory adjustments to Common Equity Tier 1 (CET1) Common Equity Tier 1 (CET1) capital tional Tier 1 (AT1) capital: instruments Capital instruments and the related share premium accounts of which: classified as equity under applicable accounting standards of which: classified as liabilities under applicable accounting standards Amount of qualifying referred to in Article 484(4) and the related share premium accounts subject to phase out from AT 1	-15,153 716,850 195,583	Article 36(1), (j) Articles 51-52 Article 486, Para. 3	TO PRE-REGULATION (EU) 575/2013 TREATMENT OR PRESCRIBED RESIDUAL AMOUNT OF REGULATION (EU) NO.
28 29 Addi 30 31 32 33	Qualifying AT 1capital of the institution (negative amount) Total regulatory adjustments to Common Equity Tier 1 (CET1) Common Equity Tier 1 (CET1) capital tional Tier 1 (AT1) capital: instruments Capital instruments and the related share premium accounts of which: classified as equity under applicable accounting standards of which: classified as liabilities under applicable accounting standards Amount of qualifying referred to in Article 484(4) and the related share premium accounts subject to phase out from AT 1 Capital injections from the public sector retained until 1 January 2018 Qualifying Tier 1 capital included in consolidated AT 1 capital (including minority interests not included on row 5) issued by subsidiaries and held by	-15,153 716,850 195,583	Article 36(1), (j) Articles 51-52 Article 486, Para. 3 Article 483, Para. 3	TO PRE-REGULATION (EU) 575/2013 TREATMENT OR PRESCRIBED RESIDUAL AMOUNT OF REGULATION (EU) NO.
28 29 Addi ¹ 30 31 32 33	Qualifying AT 1capital of the institution (negative amount) Total regulatory adjustments to Common Equity Tier 1 (CET1) Common Equity Tier 1 (CET1) capital tional Tier 1 (AT1) capital: instruments Capital instruments and the related share premium accounts of which: classified as equity under applicable accounting standards of which: classified as liabilities under applicable accounting standards Amount of qualifying referred to in Article 484(4) and the related share premium accounts subject to phase out from AT 1 Capital injections from the public sector retained until 1 January 2018 Qualifying Tier 1 capital included in consolidated AT 1 capital (including minority interests not included on row 5) issued by subsidiaries and held by third parties	-15,153 716,850 195,583	Article 36(1), (j) Articles 51-52 Article 486, Para. 3 Article 483, Para. 3 Articles 85, 86 и 480	TO PRE-REGULATION (EU) 575/2013 TREATMENT OR PRESCRIBED RESIDUAL AMOUNT OF REGULATION (EU) NO.
28 29 Addid 30 31 32 33 34 35 36	Qualifying AT 1capital of the institution (negative amount) Total regulatory adjustments to Common Equity Tier 1 (CET1) Common Equity Tier 1 (CET1) capital tional Tier 1 (AT1) capital: instruments Capital instruments and the related share premium accounts of which: classified as equity under applicable accounting standards of which: classified as liabilities under applicable accounting standards Amount of qualifying referred to in Article 484(4) and the related share premium accounts subject to phase out from AT 1 Capital injections from the public sector retained until 1 January 2018 Qualifying Tier 1 capital included in consolidated AT 1 capital (including minority interests not included on row 5) issued by subsidiaries and held by third parties of which: instruments issued by subsidiaries subject to phase out	-15,153 716,850 195,583	Article 36(1), (j) Articles 51-52 Article 486, Para. 3 Article 483, Para. 3 Articles 85, 86 и 480	TO PRE-REGULATION (EU) 575/2013 TREATMENT OR PRESCRIBED RESIDUAL AMOUNT OF REGULATION (EU) NO.
28 29 Addi ¹ 30 31 32 33 34 35 36	Qualifying AT 1capital of the institution (negative amount) Total regulatory adjustments to Common Equity Tier 1 (CET1) Common Equity Tier 1 (CET1) capital tional Tier 1 (AT1) capital: instruments Capital instruments and the related share premium accounts of which: classified as equity under applicable accounting standards of which: classified as liabilities under applicable accounting standards Amount of qualifying referred to in Article 484(4) and the related share premium accounts subject to phase out from AT 1 Capital injections from the public sector retained until 1 January 2018 Qualifying Tier 1 capital included in consolidated AT 1 capital (including minority interests not included on row 5) issued by subsidiaries and held by third parties of which: instruments issued by subsidiaries subject to phase out Additional Tier 1 (AT1) capital before regulatory adjustments	-15,153 716,850 195,583	Article 36(1), (j) Articles 51-52 Article 486, Para. 3 Article 483, Para. 3 Articles 85, 86 и 480	TO PRE-REGULATION (EU) 575/2013 TREATMENT OR PRESCRIBED RESIDUAL AMOUNT OF REGULATION (EU) NO.



DISCLOSURE OF INFORMATION in compliance with Regulation (EU) No. 575/2013

	(negative amount)		
39	Direct, indirect and synthetic holdings of the AT1 instruments of financial sector entities where the institution does not have a significant investment in those entities (amount above 10 % threshold and net of eligible short positions) (negative amount)	Article 56(c), Articles 59, 60, 79 and Article 475, Para. 4	
40	Direct and indirect capital investments by an institution into instruments included in the AT 1 capital items of entities in the financial sector in which the institution has a significant investment (of over 10% of the threshold value after deduction of the eligible short positions) (negative amount)	Article 56(d), Articles 59 and 79, as well as Article 475, Para. 4	
41	Normative adjustments used for Additional Tier 1 capital taking into account the volumes to which treatment valid before the Regulation on Capital Requirements and temporary treatment applies, and which are subject to gradual removal, as described in Regulation (EU) 575/2013 (i.e., residual values stipulated in the Regulation on Capital Requirements)		



	Common Equity Tier 1: instruments and reserves (BGN '000)	(A) AMOUNT AT DISCLOSURE DATE	(B) REGULATION (EU) 575/2013 ARTICLE REFERENCE	(C) AMOUNTS SUBJECT TO PRE- REGULATION (EU) 575/2013 TREATMENT OR PRESCRIBED RESIDUAL AMOUNT OF REGULATION (EU) NO. 575/2013
41a	Residual values deducted from Additional Tier 1 capital taking into account the deductions from CET 1 during the transitional period according to Article 472 of Regulation (EU) 575/2013	-7,127	Article 472 and Article 472, Paras. 3(a), 4, 6, 8(a), 9, 10(a) and 11(a)	
	of which: intangible assets	-7,127	(0, 0 ==(0,	
41b	Residual values deducted from AT 1 capital taking into account the deductions from Tier 2 capital during the transitional period according to Article 475 of Regulation (EU) 575/2013	,	Article 477 and Article 477, Paras. 3 and 4(a)	
41c	The value deducted from AT 1 items or added to AT 1 items taking into account the additional filters and deductions required before the Regulation on Capital Requirements	-879	Articles 467, 468 and 481	
	Of which:filter for unrealised losses	-879	Article 467	
42	Qualifying T2 deductions that exceed the T2 capital of the institution (negative amount)		Article 56(e)	
43	Aggregate normative adjustments to Additional Tier 1 capital	-8,006		
44	Additional Tier 1 capital	187,577		
45	Tier 1 capital = Common Equity Tier 1 + Additional Tier 1 capital	904,427		
Tier	2 capital (T2): instruments and provisions			
46	Capital instruments and share premium		Articles 62-63	
47	The volume of qualified items indicated in Article 484(5) and the related share premium subject to gradual removal from Tier 2 capital items		Article 486, Para. 4	
	Capital injections from the public sector retained until 1 January 2018		Article 483, Para. 4	
48	The qualified capital instruments included in consolidated Tier 2 capital (including minority interests and instruments included in Additional Tier 1 capital not included in row 5 or row 34) issued by subsidiaries and held by third parties		Articles 87, 88 and 480	
49	of which: instruments issued by subsidiaries subject to gradual removal		Article 486, Para. 4	
50	Credit risk adjustments		Article 62(c) and (d)	
51	Tier 2 capital items before normative adjustments			
Own	funds Tier 2: instruments and items			
52	Direct and indirect holdings by an institution of own T 2 instruments and subordinated loans (negative amount)		Article 63(b)(i), Article 66(a), Article 67 and Article 477, Para. 2	
53	Holdings of the T2 instruments and subordinated loans of financial sector entities where those entities have reciprocal cross holdings with the institution designed to inflate artificially the own funds of the institution (negative amount)		Article 66(b), Article 68 and Article 477, Para. 3	



	Common Equity Tier 1: instruments and reserves (BGN '000)	(A) AMOUNT AT DISCLOSURE DATE	(B) REGULATION (EU) 575/2013 ARTICLE REFERENCE	(C) AMOUNTS SUBJECT TO PRE- REGULATION (EU) 575/2013 TREATMENT OR PRESCRIBED RESIDUAL AMOUNT OF REGULATION (EU) NO. 575/2013
54	Direct and indirect holdings of the T2 instruments and subordinated loans of financial sector entities where the institution does not have a significant investment in those entities (amount above 10 % threshold and net of eligible short positions) (negative value)		Article 66(c), Articles 69, 70, 79 and Article 477, Para. 4	
54a	Of which new capital investments to which transitional provisions			
546	do not apply Of which capital investments existing before 1 January 2013 to			
340	which transitional provisions apply Direct and indirect capital investments by an institution into			
55	instruments included in the T2 capital items and subordinated loans of entities in the financial sector in which the institution has a significant investment (after deduction of the eligible short positions) (negative value)		Article 66(d), Articles 69 и 79, as well as Article 477, Para. 4	
56	Normative adjustments used for T2 capital taking into account the volumes to which treatment valid before the Regulation on Capital Requirements and temporary treatment applies, and which are subject to gradual removal, as described in Regulation (EU) 575/2013 (i.e., residual values stipulated in the Regulation on Capital Requirements)	28,751		
56a	Residual values deducted from Tier 2 capital taking into account the deductions from CET 1 during the transitional period according to Article 472 of Regulation (EU) 575/2013		Article 472 и Article 472, Paras. 3(a), 4, 6, 8(a), 9, 10(a) and 11(a)	
56b	Residual values deducted from T2 capital taking into account the deductions from Additional Tier 1 capital during the transitional period according to Article 475 of Regulation (EU) 575/2013		Article 475 и Article 475, Para. 2(a), Para. 3 and Para. 4(a)	
56c	The value deducted from T2 capital items or added to T2 capital items taking into account the additional filters and deductions required before the Regulation on Capital Requirements	2,700	Articles 467, 468and 481	
	Of which: unrealised gains from the fair value measurement of land and buildings	2,700	Article 481	
57	Total regulatory adjustments to Tier 2 (T2) capital	31,451		
58	Tier 2 (T2) capital	31,451		
59	Total capital = (TC = T1 + T2)	935,878		
59a	Risk weighted assets taking into account the volumes to which treatment valid before the Regulation on Capital Requirements and temporary treatment applies, and which are subject to gradual removal, as described in Regulation (EU) 575/2013 (i.e., residual values stipulated in the Regulation on Capital Requirements)	6,355,988		
60	Total risk weighted assets	6,355,988		
Capi	tal ratios and reserves			
61	Common Equity Tier 1 (as a percentage of the risk exposure amount)	11.28%	Article 92, Para. 2(a), Article 465	
62	Tier 1 (as a percentage of total risk exposure amount)	14.23%	Article 92, Para. 2(b), Article 465	
63	Total capital (as a percentage of total risk exposure amount)	14.72%	Article 92, Para. 2(c)	



	Common Equity Tier 1: instruments and reserves (BGN '000)	(A) AMOUNT AT DISCLOSURE DATE	(B) REGULATION (EU) 575/2013 ARTICLE REFERENCE	(C) AMOUNTS SUBJECT TO PRE- REGULATION (EU) 575/2013 TREATMENT OR PRESCRIBED RESIDUAL AMOUNT OF REGULATION (EU) NO. 575/2013
64	Institution specific buffer requirement (CET1 requirement in accordance with Article 92(1)(a) plus capital conservation and countercyclical buffer requirements, plus systematic risk, plus systematically important institution buffer expressed as a percentage of risk exposure amount	5.50%	CRD, Article 128-130	
65	of which: capital conservation buffer requirement	2.50%		
66	of which: countercyclical buffer requirement	0.00%		
67	of which: systematic risk buffer requirement	3.00%		
67a	of which: Global Systemically Important institution (G-SII) or other Systemically Important institution (O-SII)		CRD, Article 131	
68	Common Equity Tier 1 available to meet buffers (as a percentage of the risk exposure amount)	6.78%	CRD, Article 128	
69	[not relevant in the EU Regulation]			
70	[not relevant in the EU Regulation]			
71	[not relevant in the EU Regulation]			
Capit	tal ratios and reserves		Autiala 26/4)/la\ Autiala a 45	
72	Direct and indirect holdings of financial sector entities where the institution does not have a significant investment in those entities (amount below 10% threshold and net of eligible short positions) in accordance with Articles 36 (1) (h), 45, 46, 56 (c), 59, 60, 66 (c), 70 and 69 of Regulation (EU) No 575/2013.		Article 36(1)(h), Articles 45- 46 µ Article 472, Para. 10, Article 56 (c), Articles 59-60 and Article 475, Para. 4, Article 66(c), Articles 69-70 and Article 477, Para. 4	
73	Direct and indirect holdings by the institution of the CET1 instruments of financial sector entities where the institution has a significant investment in those entities (amount below 10% threshold and net of eligible short positions) in accordance with Articles 36 (1) (i), 45 and 48 of Regulation (EU) No 575/2013.	0	Article 36 Para. 1, (i), Articles 45, 48, 470 and Article 472, Para. 11	
74	[An Empty Set under Regulation (EU) No 575/2013]			
75	Deferred tax assets arising from temporary differences (amount below 10% threshold, net of related tax liability where the conditions in Article 38 (3) are met) in accordance with Articles 36 (1) (c), 38 and 48 of Regulation (EU) No 575/2013.	0	Article 36(1)(c), Articles 38, 48, 470 and Article 472, Para. 5	
Usab	le limits for including items into own funds tier 2			
76	Credit Risk Adjustments included in T2 in respect of exposures subject to standardized approach in accordance with Article 62 of Regulation (EU) No 575/2013.		Article 62	
77	Cap on inclusion of credit risk adjustments in T2 under standardized approach in accordance with Article 62 of Regulation (EU) No 575/2013.		Article 62	
78	Credit risk adjustments included in T2 in respect of exposures subject to internal ratings-based approach in accordance with Article 62 of Regulation (EU) No 575/2013.		Article 62	
79	Cap for inclusion of credit risk adjustments in T2 under internal ratings-based approach in accordance with Article 62 of Regulation (EU) No 575/2013.		Article 62	
Capit	tal instruments to which apply provisions on gradual removal (usable	only in the period fr	om 1 January 2014 to 1 Januar	y 2022)
80	Current cup on CET1 instruments subject to phase out arrangements		Article 484, Para. 3, Article 486, Paras. 2 and 5	



	Common Equity Tier 1: instruments and reserves (BGN '000)	(A) AMOUNT AT DISCLOSURE DATE	(B) REGULATION (EU) 575/2013 ARTICLE REFERENCE	(C) AMOUNTS SUBJECT TO PRE- REGULATION (EU) 575/2013 TREATMENT OR PRESCRIBED RESIDUAL AMOUNT OF REGULATION (EU) NO. 575/2013
81	Amount excluded from CET1 due to cap (excess over cap after redemptions and maturities) in accordance with Articles 484 (3), 486 (2) and (5) of Regulation (EU) No 575/2013.		Article 484, Para. 3, Article 486, Paras. 2 and 5	
82	Current cap on AT1 instruments subject to phase out arrangements in accordance with Articles 484 (4), 486 (3) and (5) of Regulation (EU) No 575/2013.		Article 484, Para. 4, Article 486, Paras. 3 and 5	
83	Amount excluded from AT1 due to cap (excess over cap after redemptions and maturities) in accordance with Articles 484 (4), 486 (3) and (5) of Regulation (EU) No 575/2013.		Article 484, Para. 4, Article 486, Paras. 3 and 5	
84	Current cap on T2 instruments subject to phase out arrangements in accordance with Articles 484 (5), 486 (4) and (5) of Regulation (EU) No 575/2013.	28,751	Article 484, Para. 5, Article 486, Paras. 4 and 5	
85	Amount excluded from T2 due to cap (excess over cap after redemptions and maturities) in accordance with Articles 484 (5), 486 (4) and (5) of Regulation (EU) No 575/2013.		Article 484, Para. 5, Article 486, Paras. 4 and 5	

CAPITAL BUFFERS

- (6) First Investment Bank AD maintains a capital buffer for systemic risk amounting to BGN 190,680 thousand (3% of the total amount of risk exposures) and a safety capital buffer amounting to BGN 158,900 thousand (2,5% of the total amount of risk exposures).
- (7) According the legislation applicable at 31.12.2015 First Investment Bank AD was not required to maintain a countercyclical capital buffer.

LEVERAGE

(8) The risk of excessive leverage is the risk resulting from the Bank's vulnerability due to the leverage level reflecting the relative amount of assets, off-balance sheet liabilities and contingent liabilities for payment or collateral ensuing from financing received, commitments made, derivatives or repo deals, without the liabilities payable only upon liquidation – compared to the Bank's common equity. The Bank applies adequate processes for assessment, monitoring and management of the risk of excessive leverage. The risk of excessive leverage is monitored using a number of indicators, including the leverage ratio, as well as the discrepancies between assets and liabilities. The Bank manages the risk of excessive leverage using various scenarios, including scenarios which take into account its possible increase due to a decrease in Tier 1 Capital resulting from possible losses.



(9) The information concerning the leverage ratio and the total exposure measure used in calculating the leverage ratio, as well as reconciliation with the information disclosed in First Investment Bank's consolidated financial statements for the year ended on 31 December 2015 with the independent auditor's report thereon, is presented in the template introduced by the European Banking Authority:

Leverage Ratio Disclosure Templates

Reconciliation of accounting assets and leverage ratio exposures

		Amount
1	Total assets as per published financial statements	8,885,363
2	Adjustment for entities which are consolidated for accounting purposes but are outside the scope of regulatory consolidation	-
3	Adjustment for fiduciary assets recognised on the balance sheet pursuant to the applicable accounting framework but excluded from the leverage ratio exposure measure according to Article 429(11) of Regulation (EU) No. 575/2013	-
4	Adjustments for derivative financial instruments	398
5	Adjustments for securities financing transactions Adjustment for off-balance sheet items (i.e. conversion to credit equivalent amounts of off-	
6	balance sheet	240,156
7	Other adjustments	-47,139
8	Leverage ratio exposure	9,080,677

Leverage ratio general disclosure

		CRR leverage ratio exposures
	On-balance sheet exposures (excluding derivatives and SFTs)	
1	On-balance sheet items (excluding derivatives and SFTs, but including collateral)	8,858,026
2	Asset amounts deducted in determining Tier 1 capital	-23,159
3	Total on-balance sheet exposures (excluding derivatives and SFTs) (sum of lines 1 and 2)	8,834,867
	Derivative exposures	
4	Replacement cost associated with derivatives transactions	3,689
5	Add-on amounts for PFE associated with derivatives transactions	65
EU-5a	Exposure determined under Original Exposure Method	-
6	empty set in the EU	
7	empty set in the EU	
8	empty set in the EU	
9	empty set in the EU	
10	empty set in the EU	
11	Total derivative exposures (sum of lines 4 to 5a)	3,754



	Securities financing transaction exposures	
12	empty set in the EU	
EC-12a	SFT exposure according to Article 220 of Regulation (EU) No. 575/2013	
ЕС-12б	SFT exposure according to Article 222 of Regulation (EU) No. 575/2013	
13	empty set in the EU	
14	empty set in the EU	
15	empty set in the EU	
16	Total securities financing transaction exposures	-
	Off-balance sheet exposures	
17	Off-balance sheet exposures at gross notional amount	874,562
18	Adjustments for conversion to credit equivalent amounts	-634,406
19	Total off-balance sheet exposures (sum of lines 17 to 18)	240,156
	Capital and Total Exposures	
20	Tier 1 capital	904,419
EC-21a	exposures of financial sector entities according to Article 429(4) 2nd subparagraph of Regulation (EU) No. 575/2013	0
21	Total Exposures (sum of lines 3, 11, 16, 19 and 21a)	9,078,777
	Leverage ratio	
22	End of quarter leverage ratio	9.96%
EC-22a	Leverage ratio (avg of the monthly leverage ratios over the quarter)	10.11%
	Choice on transitional arrangements and amount of derecognised fiduciary i	tems
EC-23	Choice on transitional arrangements for the definition of the capital measure	-23,159
EC-24	Amount of derecognised fiduciary items in accordance with Article 429(11) of Regulation (EU) No. 575/2013	

Division of balance sheet exposures (other than derivatives and transactions to finance securities)

		CRR leverage ratio exposures
EC-1	Total on-balance sheet exposures (excluding derivatives and SFTs), of which:	8,858,026
EC-2	Trading book exposures	10,886
EC-3	Banking book exposures, of which:	
EC-4	Covered bonds	0
EC-5	Exposures treated as sovereigns	1,543,573
EC-6	Exposures to regional governments, MDB, international organisations and PSE NOT treated as sovereigns	602
EC-7	Institutions	698,022
EC-8	Secured by mortgages of immovable properties	1,171,945
EC-9	Retail exposures	849,405
EC-10	Corporate	2,470,926
EC-11	Exposures in default	681,173
EC-12	Other exposures (e.g. equity, securitisations, and other non-credit obligation assets)	1,431,494



OWN FUNDS REQUIREMENTS

(10) Information on the amount equal to 8% of the risk weighted exposure amounts under the Standardised Approach for credit risk, distributed by exposure classes, and on the regulatory requirements for own funds by class types, is presented in the table below:

Exposure classes in the Standardised Approach	Risk weighted exposure amounts	8% of risk weighted exposure amounts	13,5% of risk weighted exposure amounts
Central government or central banks	109,568	8,765	14,792
Regional governments or local authorities	-	-	-
Public sector entities	-	-	-
Multilateral development banks	-	-	-
International organisations	-	-	-
Institutions	175,029	14,002	23,629
Corporates	2,538,703	203,096	342,725
Retail exposures	514,507	41,161	69,458
Secured by mortgages on immovable property	489,740	39,179	66,115
Exposures in default	733,573	58,686	99,032
Exposures associated with particularly high risk	-	-	-
Covered bonds	-	-	-
exposures to institutions	-	-	-
Collective investment undertakings (·CIUs·)	2,214	177	299
Equity exposures	7,893	631	1,066
Other items	1,265,048	101,204	170,781
Total	5,836,275	466,901	787,897

(11) Information on the own funds requirements for position, interest-rate and commodities risk is presented in the table below:

	Own funds	
	requirements	Total exposure
Market Risk Standardised Approach	2015	amount
Position risk	-	-
Commodities risk	504	6,300
Standardised Approach for foreign-exchange risk	-	

(12) The information on the own funds requirements for operational risk is presented in the table below:

First Investment Bank applies the basic indicator approach for calculating the own funds requirements for operational risk.

				Own funds	
				requirements	Total exposure
Banking operations	2012	2013	2014	2015	amount
Banking operations for which the basic					
indicator approach is applied	214,627	248,926	357,911	41,073	513,413



(13)The capital needs of First Investment Bank are determined according to its business strategy and risk profile. In this regard, the assessment of the required economic capital of the Bank reflects the risk profile of its activity. The main indicators of the quantitative evaluation methods used take into account unfavorable economic environment scenarios.

The internal system for assessing the required internal capital is based on analytical tools and techniques, stress tests, forecasting models that allow more detailed assessment of capital adequacy in accordance with the risk profile of the Bank and the current operating environment.

In the framework of the risk management strategy, the risk appetite is defined so as to meet the target "B" rating on the scale of the Fitch Ratings credit rating agency, as risks, evaluated with the help of internal models within ICAAP, are calculated with security level of 96%, i.e. in keeping with target rating.

With regard to risk appetite, it is assumed that 95% of the existing capital base of the Bank shall be burdened with risks (based on ICAAP). The remaining part should be used as buffer capital in the event of unforeseen scenarios.

With a view to developing an adequate risk strategy scope also for the purposes of ICAAP, the Bank prepares a risk map showing the risks identified in the Bank, their materiality, as well as the methods for measuring them.

	Risk source	Valuation methods used under Pillar I	Valuation methods used under Pillar II	Materiality
Risks covered under Pillar I	Credit risk	Standardized approach	VaR model for credit losses on exposures to individuals and companies, Standardized approach for all others	Yes
s covere	Market risk	Standardized approach	VaR model for debt instruments position risk, VaR for equity position risk, VaR model for currency risk	Yes
Risk	Operational risk	Standardized approach	Standardized approach	Yes
	Liquidity risk		Evaluation of the effect on the income statement, as well as of the sufficiency of the liquidity buffer under a liquidity crisis scenario (combined shock)	Yes
illar II	Banking book interest rate risk		Evaluation of the effect on the income statement and on capital under a +/- 200 bp parallel shift in market interest rates scenario	Yes
under P	Concentration risk		VaR model for credit losses on exposures to individuals and companies	Yes
Risks covered under Pillar II	Residual risk		No direct valuation method. Limiting this risk is based on internal rules for evaluation and management of collaterals	Yes
Risk	Risk of statistical models used		No direct valuation method. Limiting this risk is based on performed backtesting of internal models	Yes
	Securitization risk		There are no exposures subject to this risk	No
	Strategic risk		Historical simulation	Yes
	Reputational risk		No direct valuation method	Yes



CREDIT RISK

(14) Information on the Bank's exposures divided by exposure classes at the end of each quarter of 2015, as well as the annual average, is presented in the tables below:

Exposure classes in the Standardised Approach	31.03.2015	30.06.2015	30.09.2015	31.12.2015	Average for 2015
Central government or central banks	1,579,846	1,576,056	1,432,452	1,543,573	1,532,982
Regional governments or local authorities	51	-	-	-	13
Multilateral development banks	646	797	449	602	624
International organisations	-	-	-	-	-
Institutions	834,217	661,258	811,500	698,042	751,254
Corporates	4,143,372	4,288,454	4,247,980	2,980,535	3,915,085
of which SMEs	101,545	100,483	102,183	99,571	100,946
Retail exposures	1,237,255	1,232,838	1,252,465	1,182,039	1,226,149
of which SMEs	293,978	312,765	287,482	211,013	276,310
Secured by mortgages on immovable property	858,299	812,712	783,391	1,204,675	914,769
of which SMEs	201,705	189,024	166,487	301,284	214,625
Exposures in default	457,555	451,192	475,177	681,173	516,274
Collective investment undertakings (• CIUs •)	2,265	2,251	2,173	2,214	2,226
Equity exposures	7,244	7,132	7,121	7,142	7,160
Other items	808,288	827,639	811,738	1,436,348	971,003
Total amount of exposures*	9,929,038	9,860,329	9,824,446	9,736,343	9,837,539

^{*}Throughout this document "Total amount of exposures" means after adjustments for general and specific credit risk, unless it is expressly specified otherwise, and includes both balance sheet and off balance sheet positions and derivatives.

(15) The distribution of the Bank's exposures by sectors and exposure classes (including SMEs) is shown in the table below:

Exposure classes in the Standardised Approach	Construc tion	Finance	Industry	Infrastru cture	Governm ent	Other	Private individuals	Services	Trade	Transpor t and logistics
Central government or central banks	-	849,068	-	-	694,505	-	-	-	-	-
Multilateral development banks	-	602	-	-	-	-	-	-	-	-
Institutions	-	698,042	-	-	-	-	-	-	-	-
Corporates	59,267	95,247	756,462	424,821	-	342,108	169,957	253,460	682,502	196,711
of which SMEs	3,786	3,283	26,693	8,503	-	17,665	167	9,973	25,170	4,331
Retail exposures	21,431	17,083	57,038	5,380	-	50,718	903,368	37,794	74,864	14,362
of which SMEs	21,431	6,031	56,925	5,380	-	49,941	332	37,794	74,864	14,248
Secured by mortgages on immovable property	27,914	25,348	129,427	37,233	-	149,154	450,826	161,496	167,980	55,297
of which SMEs	21,291	780	38,681	2,978	-	96,770	456	41,851	90,172	16,088
Exposures in default	103,966	871	130,781	40,607	-	27,190	94,986	32,420	195,030	55,322
Collective investment undertakings (• ClUs •)	-	2,214	-	-	-	-	-	-	-	-
Equity exposures	-	6,301	841	-	-	-	-	-	-	-
Other items	-	-	-			1,436,348	-	-	-	_
Total by sectors	212,578	1,694,777	1,074,549	508,041	694,505	2,005,518	1,619,137	485,170	1,120,376	321,692



(16) Information on the Bank's exposures by the remaining period to repayment divided by exposure classes is presented in the tables below:

Exposure classes in the Standardised Approach	Less than 1 year	1 to 5 years	5 to 10 years	Over 10 years	Maturity not defined
Central government or central banks	888,587	223,230	189,036	80,831	161,889
Multilateral development banks	602	-	-	-	-
Institutions	613,820	58,815	9,830	7,866	7,711
Corporates	1,186,653	763,037	796,755	234,090	-
Retail exposures	512,477	373,683	261,641	34,238	-
Secured by mortgages on immovable property	117,692	285,133	353,457	448,393	-
Exposures in default	289,193	167,046	177,100	47,834	-
Collective investment undertakings (·CIUs·)	-	-	-	-	2,214
Equity exposures	-	-	-	-	7,142
Other items	200,530	-	-	-	1,235,818
Total amount of exposures	3,809,554	1,870,944	1,787,819	853,252	1,414,774

(17) Information on the geographical distribution of the Bank's exposures by significant regions, including amounts of adjustments for specific and general credit risk relating to each geographic region is presented in the table below:

Exposure classes in the Standardised Approach	Bulgaria	Specific allowances for financial assets, individually estimated	Specific allowances for financial assets, collectively estimated	Collective allowances for incurrred but not reported losses	Foreign	Specific allowances for financial assets, individually estimated	Specific allowances for financial assets, collectively estimated	Collective allowances for incurrred but not reported losses
Central government or central banks	1,418,847	-	-	-	124,726	-	-	-
Multilateral development banks	602	-	-	-	-	-	-	-
Institutions	672,681	-	-	-	25,360	-	-	-
Corporates	2,920,436	-	-	10,100	60,099	-	-	224
Retail exposures	1,119,583	-	59	3,599	62,456	-	820	-
Secured by mortgages on immovable property	1,185,091	-	-	-	19,584	880	539	-
Exposures in default	669,606	521,953	189,343	-	11,567	4,968	1,010	-
Collective investment undertakings (• CIUs •)	2,214	-	-	-	-	-	-	-
Equity exposures	7,142	-	-	-	-	-	-	-
Other items	1,426,185	-	-	-	10,163	-	-	-
Total by regions	9,422,387	521,953	189,402	13,699	313,955	5,848	2,369	227

Reconciliation of changes in the adjustments for specific and general credit risk of impaired exposures in 2015 is presented in the table below:



	Opening balance	Increases due toamounts set aside for estimated loan losses during the period	Decreases due toamounts reversed for estimated loan losses during the period	Decreases due toamounts taken against allowances	Transfers between allowances	Closing balance
Specific allowances for						
financial assets, individually						
estimated	513,817	228,624	- 65,987	- 75,828	- 72,825	527,801
Other financial corporations	5,071	7	- 749	-	-	4,329
Non-financial corporations	434,810	227,711	- 45,482	- 74,820	- 20,467	521,752
Households	73,936	906	- 19,756	- 1,008	- 52,358	1,720
Specific allowances for						
financial assets, collectively						
estimated	9,785	157,943	- 5,366	- 43,416	72,825	191,771
General governments	1	-	- 1	-	-	-
Other financial corporations	416	139	- 436	-	-	119
Non-financial corporations	8,179	97,533	- 4,299	- 43,047	20,467	78,833
Households	1,189	60,271	- 630	- 369	52,358	112,819
Collective allowances for incurred but not reported losses						
on financial assets	-	13,923	-	-	-	13,923
Loans and advances	-	13,923	-	-	-	13,923
Total	523,602	400,490	- 71,353	- 119,244	-	733,495

COUNTERPARTY CREDIT RISK

(18)First Investment Bank AD applies the principles of Regulation 575 in calculating the own funds requirements for counterparty credit risk using the standardised approach. At 31.12.2015 the exposures from counterparty credit risk amounted to BGN 20 thousand for institutions, BGN 411 thousand for corporates and BGN 3,324 for other.

TECHNIQUES FOR REDUCING CREDIT RISK

- (19) When extending loan facilities, the Bank requires collateral for its receivables collateral must be sufficient in type, value and liquidity. The main principles in accepting collateral are: proper documentation, sufficient value to cover the debt and possible expense for selling the collateral, liquidity, etc. The value of collateral is assessed both by internal and external assessors. Where the assessment is made by an external assessor, it is always confirmed by an internal assessor. Collateral is subject to regular review and revaluation.
- (20) Information on the main categories of guarantors is presented in the table below. First Investment Bank AD has no credit derivatives.

Main guarantors	Fitch credit rating
European Investment Fund	AAA



Bulgarian Export Insurance Agency	BBB-
National Guarantee Fund	BBB-
Municipal Guarantee Fund for SME Support	BB+
Bulgarian banks	B, BBB
Foreign banks	A+

^{*} All ratings are from Fitch, except for Bulgarian banks where the ratings form S&P's is also included.

(21) Information about market or credit risk concentrations within the credit mitigation taken is presented in the table below:

Exposure classes/ Eligible financial collateral and guarantees	Credit risk reduction
Corporates	87,703
Cash and cash equivalents	65,218
Other guarantee schemes	22,485
Exposures in default	6,307
Cash and cash equivalents	2,673
Other guarantee schemes	3,634
Retail exposures	131,142
Cash and cash equivalents	88,239
Other guarantee schemes	42,903
Total reduction of credit risk	225,152

(22) Information on exposures covered by eligible financial collateral and other acceptable collateral, as well as by guarantees and credit derivatives, is presented in the tables below:

Exposure classes in the Standardised Approach	Amount of exposure	Guarantees	Financial collateral
Central government or central banks	1,543,573	-	-
Regional governments or local authorities	-	-	-
Multilateral development banks	602	-	-
Institutions	698,042	-	-
Corporates	2,980,535	22,485	65,218
Retail exposures	1,182,039	42,903	88,239
Secured by mortgages on immovable property	1,204,675	-	-
Exposures in default	681,173	2,673	3,634
Collective investment undertakings (·CIUs·)	2,214	-	-
Equity exposures	7,142	-	-
Other items	1,436,348	-	-
Total	9,736,343	68,061	157,091

RATING AGENCIES

(23) First Investment Bank uses ratings awarded by Fitch, S&P, Moody's.



DISCLOSURE OF INFORMATION RELATING TO COUNTRY REPORTING

(24) The information pursuant to Art. 70, Para. 6 of the Credit Institutions Act, is presented in the tables below:

Country	Turnover	Full-time employees	Financial result before tax	Tax on the financial result
Bulgaria	405,323	3,102	7,389	1,442
Other member states	4,007	6	8,799	409
Third countries	12,252	126	4,164	650
	421,582	3,234	20,352	2,501

First Investment Bank and its subsidiaries have not received state subsidies.

NON-TRADING ACTIVITIES

- (25)The total amount of unrealized gains or losses from revaluation included in included in the original or additional own funds concerning equity exposures not in the trading book amounted to BGN 167 thousand at 31.12.2015
- (26) By measuring of the interest sensitivity of the assets and liabilities of the Bank has been made the assumption for static balance sheet, assuming zero growth and preserving the structure of assets and liabilities. Obligations on the borrowings by customers are accounted according maturity of the expected cash flows, as none maturity obligations are accounted "at sight", without modeling effective maturity. Due to fact that main part of the receivables are with floating interest rate, it is not prepared a forecast for prepayments on loans. For the purpose of measuring of interest rate risk, prepayment risk can be considered as residual. Banking book interest rate risk is calculated on monthly basis.

	Profit/Loss		Капитал	
	100 bp increase	100 bp decrease	100 bp increase	100 bp decrease
Effect in Million BGN				
31 December 2015				
As at 31 December	-7.5	7.8	-24.7	30.0
Average for the period	1.9	-1.5	-8.6	22.0
Maximum for the period	22.2	-4.5	11.4	62.0
Minimum for the period	-13.4	-22.2	-24.7	1.3



REFERENCES

The following information is presented in the consolidated 2015 Annual Report of First Investment Bank AD and/or in the consolidated financial statements of First Investment Bank AD for the year ended on 31 December 2015 with the independent auditor's report thereon:

- (1) Information on the risk management strategy and framework in First Investment Bank AD, including on the risk profile, major types of risk to which the Bank is exposed, as well as on the systems for risk reporting and measurement;
- (2) Information on corporate governance and the management bodies of First Investment Bank AD, including on the policy for nomination of senior management and the types of collective bodies operating at the Bank;
- (3) Information on First Investment Bank subsidiaries which are subject to consolidation;
- (4) Summary information concerning the policies and processes for assessment and management of the risk of excessive leverage;
- (5) Summary information on the approach applied by First Investment Bank AD to the internal capital adequacy assessment process;
- (6) Summary information on the approaches and methods applied by the Bank in credit risk management;
- (7) Information for impaired and past due exposures;
- (8) Information on the Bank's accounting policy with respect to asset impairment, as well as quantitative information concerning the movements in the loan portfolio impairment including initial and final balances;
- (9) Information on First Investment Bank's loan portfolio by industry sector, by type of collateral, by business line;
- (10)Information concerning the techniques for reduction of the credit risk applied by the Bank, including concerning the main types of collateral accepted, as well as the processes for balance-sheet and off-balancesheet netting;
- (11) Summary information on the Bank's approaches to market risk management;
- (12) Information on risk exposures for position, interest-rate and commodities risk;
- (13) Information concerning capital instruments not in the Bank's trading book, including the accounting techniques used for assessing the value, balance-sheet and/or fair values;
- (14) Information concerning the interest-rate risk of the Bank's portfolio;
- (15) Summary information on the Bank's approaches to operational risk management;
- (16) Information on risk exposures for operational risk;



(17) Information concerning the remuneration policy of First Investment Bank AD;

(signed)

Vassi Christov

Chief Executive Officer

(signed)

-Dimitar Kostov

SOFIA

Executive Director

(signed)

Jivko Todorov

Chief Financial Officer